The Bible Companion Series


# HOW TO PRODUCE FRUIT THAT REMAINS!

# **Teaching Discipleship**

A Bible-Believing Study Guide

**AV 1611 Bible Companion** 

**STUDENT** 



**Cork Bible Institute Course** 

By Craig A. Ledbetter, B.A., Th.G. Bible Baptist Church of Ballincollig

29 Westcourt Heights Ballincollig, Cork, Ireland Tel: (021) 4875142 www.biblebc.com

E-Mail: craigled@iol.ie

# Table of Contents

Teaching Discipleship	. 3
Introducing the First Principles Discipleship Course	
Example of Teaching a Page	.9
Teaching One-on-One and to Small Groups	.9
Concerning Section Tests	
Using The "My Daily Journal"	.10
How to Use the Answer Key	.10
Starting Each Section	.13
STUDY INTRODUCTION	. 13
BIBLICAL SALVATION	
The ETERNAL SECURITY OF THE BELIEVER	. 15
BELIEVER'S BAPTISM	. 15
THE WORD OF GOD	.16
BIBLE STUDY TECHNIQUES	. 17
Giving the Section ONE Test on The Word of God	. 19
Starting Section Two	.20
THE NEW TESTAMENT CHURCH	.20
Teaching Lesson Seven on BIBLE MEMORIZATION	.21
Teaching Lesson Eight on KNOWING GOD	. 22
Teaching Lesson Nine on PRAISE AND WORSHIP	. 23
Teaching Lesson Ten on THE LORD'S SUPPER	. 24
Giving the SECTION TWO Exam	. 24
Starting Section Three	
Teaching lesson Eleven on PRAYER	.25
Teaching Lesson Twelve on THE WILL OF GOD.	.26
Teaching Lesson Thirteen on SPIRITUAL WARFARE	.27
Teaching Lesson Fourteen on THE CHRISTIAN FAMILY	
Teaching Lesson Fifteen on FINANCES	
Giving the Section THREE Test	.30
INTRODUCING SECTION FOUR	.30
Teaching Lesson Sixteen on PERSONAL EVANGELISM	.30
Teaching Lesson Seventeen - WINE AND STRONG DRINK	
Teaching Lesson Eighteen - THE CHRISTIAN AT WORK	.33
Teaching Lesson Nineteen - CREATION AND EVOLUTION	.33
Teaching Lesson Twenty - THE FUTURE	.35
Teaching Lesson Twenty One - DISCIPLESHIP	.36
Giving the SECTION FOUR Test	
Final Thoughts	
The Award System	
Quick Final Exam	

### **COURSE REQUIREMENTS**

You will need to obtain your own copy of the First Principles Discipleship Study Course

You should have already completed at least half of that course under the instruction of another person. If you have not been discipled yet, then you need to begin. This information provided in this course will enable you to begin discipling only after you have been discipled. All of this information has no meaning without your own personal experiences that are obtained only by being personally discipled yourself.

**CLASS PROJECT**: Review the twenty one lessons of the Discipleship Course, and summarize in a paragraph each lesson, identifying the goal you would want a person to reach by understanding that lesson, and applying it to their lives. This report has to be completed and turned in by the Final Exam date.

# **Teaching Discipleship**

A Study of the Christian's Ultimate Goal – The Training of New Christians

**Lesson Verse**: Ephesians 4:11,12 **Memory Verses:** 2 Tim 2:2; 2 Tim 2:24,25

"And he gave some, apostles; and some, prophets; and some, evangelists; and some, pastors and

Christ:" Ephesians 4:11,12				
I.	Int	roduction		
1.		Watch the operation of the New Testament church:  1. Do you know what the New Testament church was full of in the first century?  (Acts 1:15; 6:1; 9:1,26)  2. As well as training disciples (Acts 6:1-7).  3. Those disciples by Acts 8:3,4 were now on their own, doing the work of the ministry themselves! Christianity was not designed for just one place.  4. Go back to Matthew 10:1.  a. Start off with disciples - learners, followers of Jesus.  b. Luke 10:1 says next there were  c. Acts 1:15 says  d. Then in Acts 2:41, joined up!  e. Each time someone got saved, they were known as disciples!  f. They weren't just "saved" – they were on their way to becoming something more than just heaven-bound!		
		<ul> <li>5. Come to Antioch, some 10-20 years later, and the disciples were being called "' by the world's crowd (not by themselves) - a derogatory term (Acts 11:26)!</li> <li>6. Today, everybody calls themselves <i>Christians</i>, but so few are <i>disciples</i> of the Lord. The work of Discipleship has been neglected (Heb 5:12-14)!</li> </ul>		
	В.	<ol> <li>Let's define what a is:</li> <li>Associated with <i>Discipline</i> - Student of someone else (Matt 9:9; 16:24; 19:21; John 12:26), who has "mastered" something worth teaching.</li> <li>One willing to be taught (Mt 11:28,29, "and learn of me").</li> </ol>		
		Let's define what a is: A Trainer, a Coach, someone whose <i>life</i> , and not words are an example to someone else: as Jesus was!  The importance of the work of discipleship:		
	•	<ol> <li>1. 1 Tim 3:2</li> <li>2. 2 Tim 2:2</li> <li>3. 2 Tim 2:24,25</li> <li>This is the only "occupation" that I know of that has as its primary goal Relegation instead of Domination!!!</li> </ol>		
II.	Dis	cipleship's Purpose		
		Discipleship, like salvation involves a conscious decision to follow the Saviour, no matter what the cost (Lk 14:26-33). You became a Christian when the word of God was extended to you through someone who cared to tell you about the gospel. Becoming a disciple of Jesus was the next step for you after you got saved. But now the Lord extends His word through you to reach others, and to disciple them.  There are five primary goals that serve to fulfil the Biblical command of what we call the "Great Commission" of Matthew 28:19,20. They are the very purpose of us being on earth, and are as follows:		

1. Evangelize the \_\_\_\_\_ (Acts 1:8; 26:18; Mark 16:15) - bring them to repentance, and total

dependence upon Christ.

# TEACHING THE FIRST PRINCIPLES 21" Century Edition

		2. Establish growing by gathering together regularly to worship God, and minister to one another (Acts 11:19-26). This means more than Christians just getting together for fellowship, but as a unified body of believers, set on growing, and living the Christian life!
		3. Build-up (strengthen) the disciples of Christ (Mt 28:18-20; Eph 4:11-16; 2 Tim 2:2). This is discipleship's role!
		4. Bring churches and disciples to (Rom 8:29; Gal 4:19) - become mature! This takes a lot of time, and personal experience.
		5. Bring to God (Rom 11:36; 1 Cor 10:31; Isa 43:7). All that we as Christians do is to bring glory to God!
Ш	.Wl	nere Discipleship Fits in a Christian's Life
	A.	Although Christ certainly evangelized and established His church, He never built what we would call a "big" church during His ministry, for it was not His immediate intention to do so. His goal was to leave behind that could do what He had done, and reproduce it on a world-wide scale until He returned (Jn 14:12).
	B.	In the establishment of New Testament churches, Paul the apostle understood and taught this principle when he said, "And the things that thou hast heard of me among many witnesses, the same thou to faithful men, who shall be able to teach others also" (2 Tim 2:2). The command being,
		what you have learned and lived, now must be taught to someone else!
	C.	Jesus said in Matthew 28:20, " them to observe all things" This is not only to be from the pulpit, but rather by way of a personal, people-oriented process, <i>one-on-one</i> ! It cannot only be done by the Pastor!
	D.	The purpose of discipleship then is the reproduction of the disciple!
		<ol> <li>The original source of discipleship for the Jew was</li></ol>
		4. Discipleship takes a person and equips them not just to be saved, but with the goal of them producing a Christian that is able to produce Christian (1 Thess 1:6-9)!!!!
	E.	The Goals of Discipleship:
		<ol> <li>To produce a mature believer in Christ Jesus. Why seek only to win them to Christ, without the desire to "follow through" with them so they can serve the Lord faithfully too?</li> <li>To provide the new Christian with the fundamental beliefs of Bible Christianity (Heb 5:12; 6:1-2). Not dealing with Bible Institute level stuff, rather the First Principles (later move them to Institute level as God leads them).</li> </ol>
		3. To establish the new Christian in the following areas:
		a What does the Bible say, and not say about our lives (Matthew 4:4).
		b The importance of their relationships with other Christians (Hebrews 10:25).
		c Where they fit in the local church (1 Corinthians 12:27).
		Corinthians 12:27). d What the Lord has for them to do with their life for His
		d What the Lord has for them to do with their life for His glory and honour (Rom 12:11). The goal is to get them to do greater works than you (Jn 14:12)!
		4. Discipleship is the training of another believer in the Bible, so that they can train another believer in the Bible, so that they too can train another believer in the Bible, until the world is not only evangelised, but also busy serving the Lord together!

# T

TEAC	CHING THE FIRST PRINCIPLES 21" Century Edition
F.	<b>The Primary Role of New Testament Christianity is</b> from start to finish (2 Tim 1:11; 1 Cor 1:17; Mark 16:15).
G.	But, <b>preaching without</b> is worthless. Preaching is supposed to <i>instruct</i> the hearers (Acts 2:37; 5:42; Col 1:28; 2 Tim 1:11). Not negating preaching, or soul-winning in the least! The issue involves what is God's goal in winning someone to Christ? Is it to subject them to US, or to enable them to operate independent of us? Notice all the men that are with Paul everywhere he goes, always with the purpose of training them for their own ministries (Titus 1:5; 2 Tim 4:10; Acts 20:17-32).
Н.	Soul-winning produces "saints!" But if the saints aren't producing more saints, then we are producing it makes God sick (Rev 3:14-20)!
I.	Back to Eph 4:11,12 - To "perfect the saints" means to equip them to be masters, and not dependent upon an elite class of "instructors." The worst dependency class today is that of a laity that are <i>terminally dependent</i> upon professional instructors (seminars and "courses"), because they have not been equipped nor prodded to take the lead!
IV. W	hat Discipleship Accomplishes
A.	Discipleship establishes the new Christian in the foundational truths of Biblical Christianity (the principles you should have already learned).
В.	Discipleship provides the new Christian with a caring, comforting to help him through the difficulties of spiritual transformation from baby to mature. You have been helped along by your discipler, but are now becoming ready to fill the role of a caring and comforting discipler yourself.
C.	Discipleship affords the new Christian additional spiritual protection through the counsel and prayer support of a mature Christian.
	Discipleship provides mutual accountability between you and your new disciple, which will help keep you motivated, and will motivate your disciple to grow in Christ, and walk in faith. Discipleship provides personal Christian fellowship, which you know to be so important for a new Christian to have.
F.	Discipleship provides encouragement while the world goes out of its way to attack and discourage all young disciples of the Lord.
G.	Discipleship also brings the new Christian to "" or maturity in Christ, so that he or she also becomes a discipler of the Lord Jesus.
V. Ho	ow Discipleship Works
A.	Christ started with 12 students. Those twelve men took Christ's words to the world and turned it down" (Acts 17:6).
В.	If every Christian, who has repented of their sins, and asked Christ to save them (Rom 10:13), would become a disciple in order to become a Discipler, then the world could be turned to Christ in just 65 years. Watch:
Ye	ear 1 You get saved and get into a Bible preaching church, and get under a Discipler, or Mentor. You start with just (you and your Discipler) - that is all you need!  ear 3 You finish being discipled, and then win someone else to Christ, and get them into church, and begin to train them. Your previous discipler also goes and turns someone to Christ, and starts discipling them. Now there are Christians.  ear 5 You encourage your disciple to reproduce himself, and you go and get another person saved, and in disciplate in There would then he Christians.
	and in discipleship. There would then be Christians. Not a lot to show for 5 years.

C. This goes on with everyone, every two years winning someone else to Christ, training them in the Bible, and then encouraging them to win someone and train them, and so on, until year 65, when **8,589,934,592** will have been reached!

Year 7 There would now be \_\_\_\_, strong, dedicated, Christians who would be the basis for a very

strong and vibrant church, reaching out and affecting the world for Christ!

D. The above number is based upon every Christian doing his or her part, and on every Christian living more than 65 years! Obviously, that won't happen, but truly, we can do what Christ said

# TEACHING THE FIRST PRINCIPLES 21" Century Edition

must be done, even with 6 billion people on this planet - but only if we would set out to do it with all our heart (Dt 5:29; Luke 1:37)!

# VI. The Work of Discipleship (2 Tim 2:2)

A.	The	Work	of The	Discip	ler
4 A.					

1. The qualifications	
a To have been	himself. To ha

a. To have been \_\_\_\_\_\_himself. To have spent time learning with the goal of teaching someone else to become masters. Doesn't mean that they become Pastors, but to be a master means to be able to reproduce a Christian who is able to reproduce another Christian (doesn't just come naturally to a new Christian to live like Christ, they must be taught, lived with, led, and prodded).

b. Another qualification involves an \_\_\_\_\_\_. Don't just "teach" people, LIVE with them, and let them live with you - let them SEE how New Testament Christianity works not just hear it! This will keep you humble and simple in your life (2Cor 11:3).

c. This leads to the next requirement... a clean life – of character (blameless) so that another person can trust you, as can God.

# 2. The Role of the Discipler:

- a. <u>As</u> . Not dictator. The discipler is committed to the disciples' growth in grace and in the knowledge of our Lord and Saviour Jesus Christ, and is to dedicate himself or herself "for the duration" (however long that may take) for them to grow and become strong in the Lord. As a friend, you are to be available whenever needed. This is dealing with "patiently instructing..." (2 Tim 2:24-26).
- b. <u>As Source for \_\_\_\_\_ in Spiritual Things</u>. The discipler needs to have been through everything that he is about to teach, and been trained to know the answers to questions, or at least to know where to find them. The discipler is to be a Master, not a milk-man! Know your subjects well!
- c. <u>As</u> \_\_\_\_\_. The discipler will need from time to time to be very honest with the new Christian, and tell them what he sees that may need some work. A true friend challenges people to excellence, and doesn't leave them thinking they are all right, when they are not (Prov 9:8; 13:1; 27:5,17)!

### B. The Work of The Disciple

- 1. The qualifications of a Disciple
  - a. A willing dedication to learn to be a master. Not just to "learn." Too many are content to be just "Christians" because the meaning of the word is vague, and not focused on *ministry*.
  - b. To be a disciple means to have a goal and purpose in view! To learn in order to reproduce a Christian capable of reproducing another Christian that is the goal of Discipleship!
  - c. Willing to pay the price of discipleship following Jesus will cost:

1)	
2)	(2Tim 3:12)
3)	

# 2. The Role of the Disciple:

- a. One of Purpose. A disciple's purpose is to become like his Master and to adhere strictly to *His* teaching and truth. Discipleship is simply a life totally committed to the Lordship of Jesus Christ!

  ! Discipleship, like salvation involves a conscious decision to follow the Saviour whatever the cost (Mt 16:24-26; Lk 14:26-33).
- b. One of *Learning*, as a *Student*.
  - 1) The role of the disciple is that of a receiver, as a student receives instruction (learns).
  - 2) The disciple of the Bible is different than the world's disciples because according to the Bible, they are "ever learning, and never able to come to the knowledge of the truth." (2

# TEACHING THE FIRST PRINCIPLES 21th Century Edition

Timothy 3:7). You hold in your hand a Book called the Holy Bible, and it professes to be THE Truth. The Biblical disciple can know God's opinion and God's truth about all subjects of value!

3) Never be afraid to ask questions of the Discipler!

C.	The Steps of Discipleship				
	1.	- Teach Me - Listener phase.			
	2.	- Show Me - Learner phase.			
	3.	- Watch Me - Labourer phase - Guide Me			
	4.	- Let Me - Leader - Unleash them (Acts 20:17-22,27,32). See how Paul turns Timothy loose (1 Tim 6:11,12), as well as Titus (Titus 1:5).			
D.	Th	e Tools of Discipleship			
		The of the Holy Spirit (Ex 18:17-23) Pray about obtaining this! Your life must be surrendered to the will of God, and saturated with the word of God in order to do the work of God, which is only accomplished by the Spirit of God in and through you!  A Sit down and think about how the people you are dealing with need to be taught this Book! Be flexible.			
		<ul> <li>a. Get them saved! PREACH! Get them in church and under consistent preaching and teaching.</li> <li>b. Get in their homes! Get them in YOUR home and life! (You had better have a life that can be learned from and come under scrutiny)!</li> <li>c. Teach them the First Principles of Christ. Some people can handle straight teaching. Others need lots of time, and TLC, so you may want to use an even simpler course.</li> </ul>			
	3.	<u>A</u> - Follow through with your plan, and then work yourself back out of the lives of those with whom you disciple!			
E.		w to teach Discipleship! Take the time to make sure the person understands the bject. Don't go too much over their head. If they are not understanding, then take them back			

through from a different angle - remember, know your subject well, so you can "expand" on the

issues as needed!

# **Introducing the First Principles Discipleship Course**

How to Teach this Study Guide, and What to Expect

This Bible Study Guide is just that – a guide. The real instruction is provided by the teacher, or the Discipler. The Study guide keeps you and the student on track so-to-speak, and provides a wealth of Scriptural principles to study, and discuss as you go through each lesson. The list of Scriptures presented for each subject are in no way exhaustive, but can be added to as you see the need to study further a given subject. It is important that you do include as many other Scriptures as necessary to enable the Disciple to fully understand, and thereby believe the truth as presented in God's word.

The instructor, or Discipler needs to have already learned the entire Discipleship course, and has sought the counsel of the Pastor to determine if he or she is ready to begin teaching another new Christian. Most people will need some basic pointers about how to teach. Here are a few:

Α.	Have a I hat's what this Study Course is – a prepared course that you just need to work your
	way through with your disciple
В.	Don't be rough or
C.	to the student – they may be totally misunderstanding what you are saying
D.	Talk to discipler – get insights on how your teacher taught you
E.	every day for your disciple!
F.	Make the time you spend teaching your disciple, – it is not just something you are doing
	because you are needed, but it is a God given task that needs God's help so that it brings God all the glory
G.	Use the discipleship to win people to the Lord – your disciple may not even be saved, so don't over-look
	the opportunity to see people saved as they learn about the Lord Jesus!
Η.	Prepare your disciple to one day the Bible themselves
I.	Don't teach too many people at once

# Teaching a Lesson – How to go through the Discipleship Course, page by page, line by line.

Normally spend about fifteen minutes to an half hour at the beginning of session chatting and having tea or what ever. Use this time to be warm and friendly. Find out how they are. Ask them if they have any prayer requests. Then pray for those requests and for the study.

Start with prayer and make sure they have their Bible, study and a pen. Remind them of the memory verse they are to be learning and ask them to quote it from memory. Remind them to learn it off by heart. Read out the introduction to the lesson, and the lesson verse. Explain that this verse is the key verse for the lesson. Then ask each person in turn to read a few lines of the discipleship, and go to each Scripture reference listed. Tell the students where to find each verse and whether the book is found in the Old or New Testament. Left or right of John, Hebrews, Psalms etc. The disciple will need to explain each verse in their own words to make sure they understand how it connects with the truth being presented in the Discipleship lesson. It might be necessary to explain some words for them. Ask if they understand what was said. In the study there are words to be filled in. Ask the students to find these words from the Scripture. Ask him to read over again until he gets it.

Unless you are teaching just one student, do not let one person read all the time. It is better to pass the reading around to all the students.

If a student has a lot of reference Scriptures to look up and read, break them up and change over to another student. He may well get tired, especially if he is not used to looking up verses.

At the end of a study mark the finishing point in the discipleship. Explain that next time you will continue on from where you left off. Ask if there are any questions. There might be a need to go over a few verses again. Ask one of the students to pray and thank God for the study and for what we learned.

The next time start off the same way. Encourage the students to learn the memory verse by next week. Review and repetition will be the key to their remembering God's word, and letting it work on them in their daily lives.

# **Example of Teaching a Page**

What follows is an example of how to teach through a page of the Discipleship. Refer to page 5, and go through the following items.

- 1. First of all, makes sure the student is on the same page as you, and has their Bible handy.
- Read out-loud Roman Numeral V, "What is Truth?"
- Then read out "Let's Compare John 18:36-38 with John
- 4. Help them find the places in their Bible, and then read outloud those Scriptures.
- Return to the Study Course and continue reading out-loud. At any point, if you think your student wouldn't mind reading him or herself, then have then read a paragraph, looking up the Scriptures and reading them also out-loud, and then you reading the next paragraph, looking up the associated Scriptures and reading them aloud.
- As you read, challenge your student with extra questions, to make sure they are understanding what they are reading.
- Try and remember what it was like to be taught this stuff, and see if you can improve on the way it is presented for the benefit of your disciple.

# **Teaching One-on-One and to Small Groups**

With a group of people there will always be interruptions to the flow of the study. Any unusual or hard questions will usually take up

a lot of time. Be prayed-up, and studied-up so that you can answer the questions simply and adequately – the whole reason why those people are letting you tech them is because they want some answers, so be ready to give them loads of answers from the Bible! If the questions take too long, you should suggest that you will deal with that question next week, and ask if you could continue with the lesson. This is normally fine with that person. You and your students will find that some of their questions will be answered later on in the course itself. Simply ask the person to hold on for a few more sessions and all will be revealed.

There usually will be comments by your students on all type of things, usually politics and any recent current event. These justify some small comment but as the Discipler, you need to get things on track again as quickly as possible.

Try to give equal time to every one and value their input to the study

# **Concerning Section Tests**


Every section ends with a test, that presents questions concerning the previous five lessons (or in the case of the fourth section, it covers the previous six lessons). These tests ought to be taken by the student on their own, on their time, and then the following week, at the beginning of the discipleship time, the answers reviewed, and corrected by the Discipler and the Disciple together.

What follows is a Basic Scope and Sequence outline of each lesson, and how long to expect to take teaching each lesson. The recommended time needed for each teaching session is at least 1 hour, but no more than 2 hours. It is best to keep it short enough so that the student does not get too much information and become over-loaded. The measure of how difficult each lesson might be for the student to grasp is a generalization, and may not be true for all students. It is just intended to give you an idea of the ease of teaching each lesson.

Most students will be taught best by going through each lesson as presented in this Study guide. But some students may have needs that ought to be addressed by covering specific materials in later lessons, and then returning to the normal sequence. Feel free to jump around to other lessons as needed, but it is recommended that you at least try to keep with the laid-out sequence of lessons, as most as possible.

Generally, if you spend about an hour and a half each time you meet, you will get in about one hour's worth of study, and about a half hour of discussion. If you can stay kind of close to the time, and to the notes in the study, you should be able to complete a Discipleship Course in about a year and a half, to two years.

There may be "shorter" programmes available, but none will answer as many questions, and deal Biblically with as many modern issues as the First Principles Discipleship Study Course.



STUDY INTRODUCTION

# Using The "My Daily Journal"

Included in the Discipleship Programme, is a "My Daily Journal" for everyone, including the Director, to be working through on a daily basis.

My Daily Journal Today's Data	3. Fersonal Frayer Time	Máuartes in Frager
n. Daily Bible Time Minarten in the Bible Superative factor produces force in the Bible Daily Postale 1 of the two posts of the bound of the factor of the f	Prairie (America)	Ne had Newills to the Finighten (Newton charge a hard and alonger force
	Pleode	Win Newls Protection
Dally Rible Reading — Foots and Charters Read Storoff Challes for an expension before Colonia and Ch	Siste dime right over to your discough tide if	
	4. Wise Commed  10 a receive measurement and the delication of the	
		CHILLY .
	What I must be read, because of that I term People that I will Emourage	r learned from Best 1
ilitar a give nji ike abizer ikongion domo nazagore Tolia Mello Tolia (S. c. Lecal), omi dokum mili gene balga, and orodnate za abi padha gou hare mel Jeronal. If abize se a Kongrame gou mand Ne komora zana and arekate en milion malah malifa (k. c.).	What I mad do code, because of what I have People that I will Emercurage	charrael from their Type of Encouragement
uche weath you traday, and michante on the mathe you have one bearned. If there is a forgung you would be a mirror are and matheat on a black would be to ?  **Time With God's Teachiers*  **Town world thank make or you to district on transition, or presenting type, darks the transitions to brack make you you to district on the matheat of the continue to the contin	When I must div water because of start I take	According to the little of the latter of the
whe with you traige, and makenie on the faither, on her even becomed. If there is a strong you would be a consecution and makenia on what would be a faither with the Consecution and the strong of th	When I must division become of what I have People that I will Emerging a Windows and to said to concerning consider People I Merel in General Tolk. To	o harmon from 1802 .  Lype of Emercuragement  Type of Emercuragement  Type of Emercuragement  Alumn Vite 19
uche weste freue tradige and michaniste zur die nichte faut bei der Bermed. If diese was Song was procured the te instruction and made and as what would the final I was been a state to make a specific trade to be adding on producting tops date. We trade to control your state great before. December, any rest power.  Indust't Macange Hille.  Syncial Strip time discussions on you.	When I must describe forces of what I have Prople that I will Empouring a Start I will Empouring a Start I will Empouring a Start I was I made to do not start I will I made to do not start I will I made I was I	o harron from 1602 .  Type of Emercuragement  Lype of Emercuragement  Again Level has considered one of out?  Admin 1976a 19
whe with you traige, and makenie on the faither, on her even becomed. If there is a strong you would be a consecution and makenia on what would be a faither with the Consecution and the strong of th	When I must describe become of what I have Prople that I will Empouring a Start I will Empouring a Start I will Empouring a Start I was I made to day to a month only Tolk Tolk Tolk Tolk Tolk Tolk Tolk Tolk	Alarmad Servi Meet .  Lygic of Emergrangement  rights Level has connected one about  Alarma Wha if  Obel a tracking on Livis.
uche weste freue tradige and michaniste zur die nichte faut bei der Bermed. If diese was Song was procured the te instruction and made and as what would the final I was been a state to make a specific trade to be adding on producting tops date. We trade to control your state great before. December, any rest power.  Indust't Macange Hille.  Syncial Strip time discussions on you.	When I must describe forces on a first it has been been been that it will be becoming a first in the interesting of the I must be a man train to be been able to be a must be a first been	Alarmad Servi Meet .  Lygic of Electrologicascus  Rygics Level has connected our about?  Alarma Wha I?  Obel a tracking our Little.

# How to Use the Answer Key

The information in the Answer Key section of the Discipleship Course looks kind of cryptic, but is just an easy way to list the answers to the blanks in this kind of a study. The first thing you will notice is the Chapter Title and Heading (i.e., **Lesson One** – Biblical Salvation). Following that, on each line is the location of the question blank, as follows:

#### VI.A.1.b. hand

The first part locates where the blank is - **Section VI**. Each roman numeral (I, II, III, IV, etc.) is used in the study outline as a main topic. Find the part of the lesson that starts with the roman numeral VI (six), and then look down until you find the paragraph starting with capital '**A.**'. Under that, the paragraph marked '**1.**' will have a subparagraph marked, small '**b.**' at its start. In THAT paragraph, is the statement with the blank you are checking your answer against. Now, thankfully, not all of the answers are in sections so deep, with so many sub-sections, but you see how it works. There can be a few blanks that are actually not part of a paragraph that is numbered, so, the previous section number will be used.

Two other points need to be made concerning answers.

- 1. Usually there is only one answer that is correct for the fill in the blank, so one answer will be listed. But if another answer would be acceptable, it will be listed in parenthesis brackets "(...)".
- 2. If there are more than one fill in the blank in a paragraph for you to locate answers for, the answers will simply be separated by semi-colons (;).

## **Study Introduction**

<i>PARAGRAPH</i>	<b>ANSWERS</b>
V.A.1.	Truth——
V.A.2.	truth
V.A.3.	word
V.B.3.	true
VI.A.	believe
VI.B.	know
VII.A.	grow
VII.B.	unfruitful

Each lesson is in the above format and is clearly identified, with the answer matching the blank lines in the paragraphs marked in the outline.

Please Note – if you are only looking *in the Answer Key* for the answers to the fill in the blanks of the Study Guide, you are looking in the wrong place. The answers are found <u>in the Bible</u>, in the Scripture location referred to in the Study. Always look there first! The answers in the Answer Key could be wrong, so make sure you know what the Bible says, and not just what the Answer Key says.

How much lee-way does an instructor have when the disciple offers another answer than what is expected? Let's look at another example, still using Lesson One, but this time, let's see multiple possible answers in the Answer Key, and learn how to deal with them.

# Lesson 1 - Biblical Salvation

Turn to page 13 in the Discipleship Course, and notice how that some of the answers have semi-colons ';' in them that are answers to more blanks on that line. If there is something in parentheses (...), it is offering other possible answers to a question.

IX.A. No IX.A.1.b. hand IX.A.2. chastising IX.A.2.b. loves IX.A.2.c. bastard (that's a real Bible word) IX.B. Confess it as a sin and forsake it right away X.A. saved; hell X.B. Bible X.C. Lamb: sins XDour sins

X.E. death (or blood)

X.F. internal

X.G. mine (or all people of the world)
X.H. it is instant (or straight away)
X.I. (the answer is up to the individual)
X.J. (the answer is up to the individual)

It will be up to your discretion to allow for a different answer than provided in the Answer Key. Just don't give too much lee-way. Sometimes, a wrong answer by your disciple is an indication to you that he or she is not understanding the question.

HE FIRST PRINCIPLES 81 Canbury Edition What Is Truth?							
(A.) Let's Compare John 18:36-38 with John 17:17	Lat's Company John 18:36 38 with John 17:17						
1. In John 18, the Lord Jesus is standing before Pilate, accused of being a King Jesus tells Pilate that He IS a							
cused of being a King. Jesus tells Pilate that He IS a King, but not of this world, and that His design is not to set up a physical kingdom, but to declare the  Pilate responds, "What is ?" But notice what Pilate does next. He does not wait around for the answer. He does not believe there is any such thing as "truth." It is the same with most people. They have been lied to so many times about Santa, the tooth fairy, and Easter bunnies they think that God and truth are only lies as well.  Yet, in John 17:17, Jesus Himself says God's is truth Now, either Jesus was a liar, or crazy, or telling the truth. Which is it?							
B. Let's first agree on three things:							
<ol> <li>There must be something, somewhere, that is true. Because, without truth, there is no way of knowing what is really true or false, good or bad, right or wrong, and anyone's guess becomes as good as another's.</li> <li>God is the Author of truth. He cannot lie or He is not God (Titus 1:2).</li> <li>God has revealed truth through the Bible alone (John 17:17).</li> </ol>							
The Bible says, "Yea, let God be, but every man a liar." Romans 3:4							
I. The Purpose of the Bible							
A. It was written that we may "" that Jesus was who He said He was the Messiah, the Son of God, who came to pay our sin-debt (John 20:31).  B. It was also written, so that we may "" that we have eternal life, not just "hope" for it (IJohn 5:13)!							
II. The Purpose and Design of This Study Guide							
A. This Study will teach you the wonderful truths of God's word, so you can to "perfection" or full maturity in Christ (1Peter 2:2,3; 2Peter 3:18).  B. To do this, you need to develop in yourself the following life principles by reading, and learning from God's word daily (see 2Peter 1:4-8)							
Faith (you start off with this at salvation)  Virtue (the inner strength to do right)  Knowledge (knowledge of Jesus Christ)  Temperance (keeping a right balance)  Charity (having unconditional love)							

Have fun!

The Bible finishes in verse 8 by saying, "For if these things be in you, and abound,

That is what

they make you that ye shall neither be barren nor

God wants - spiritual fruitfulness and success as a real Christian!

гн	E FI	RST PRINCIPLES 91 <sup>4</sup> Cantury Edition Lamon One
X.	De	aling With Sin Once You Are Already Saved
	A.	Can a Christian be happy while disobeying God? Yes or No?
		<ol> <li>Notice how it will affect us (Psalm 32:2-5) When you keep silent about your sin (Iniquity is another word for sin):</li> </ol>
		a. You will age faster. b. God's will be hard against you, not blessing you. c. You will basically "dry up" like a desert.
		See in Hebrews 12:5-11 where God always endeavors to make us mature, and holy in our lives by us when we sin.
		a. Chastening means "correcting" NOT punishing. God brings trouble into your life to get you back "on the strait (hard path) and narrow" b. God chastens His children because He them.  c. If a person never experiences God's chastisement, it is evident that person never became a Christian at all and is a (Heb 12:8) – God calls them illegitimate – not the real thing – a faker).
	В.	What should a believer do when they sin? (1 John 1.9; Proverbs 28:13)
		"confess" means to agree with God about the sinfulness of your life, and especially specific acts where you broke His direct commandments!
Ľ.	Co	ncluding Questions - Fill in these questions from memory.
	Α.	The Bible was written for us to know that we are, and that as sinners we needed God to reach down to us (not for us to reach up), and to save us from
	В	God has revealed truth through the alone.
	Ĉ.	The theme of the Bible from start to finish is all about "the of God which taketh sway the of the world" (John 1:29).
	D.	What has separated all of humanity from God?
	E.	Our salvation depends only upon whether we are willing by faith to let the of Jesus Christ be sufficient to pay off all our sin-debt to God, instead of trying to pay it off ourselves with our own good works.
	F.	The term "born again" refers to what? An external birth, or an internal birth? (Circle one).
		When Jesus died, whose place was He taking?
	H.	When a person repents of their sins, and calls upon Jesus Christ to save them from hell, how long does it take before they are forgiven of all sins, past, pre-
	I.	sent, and future?  Have you <u>let</u> Him take your place, and been born again yourself? Yes or No
	J.	Is Jesus Christ worthy of your life being lived for His glory from now on?
		Yes or No (Circle one).
Dat	e Le	sson Completed <u>Discipler</u>
		* ************************************
BIE	LIC	CAL SALVATION • 13

How to Use the Answer Key

• 11

# TEACHING THE FIRST PRINCIPLES 21" Century Edition

# Discipleship: The relationship Among the Lessons and Goals

SECTION	LESSON	HOW IT HELPS THE DISCIPLE	Normal Duration	No. Pages	Difficulty Level (1-5)
Study Introduction		Explains what the entire study course is all about, and how to get the most out of it	1 hour	2	1
-	1 - Biblical Salvation	Explains how salvation occurs, and what are the effects of it on their life	3 hours	7	1
	2 - Eternal Security of the Believer	Proves the security of the believer in Christ, and explains the work of chastisement	2 hours	2	1
Section One	3 - Believer's Baptism	Explains the purpose and meaning of ceremonial immersion in water after salvation	2 hours	3	2
The Word of God	4 - The Word of God	Informs the believer about the perfection of the Bible, and how it was written and preserved	4 hours	7	2
	5 - Bible Study Techniques	Shows various ways of how to study the Bible for personal growth and stability	5 hours	15	3
	6 - The New Testament Church	Presents the Biblical picture of what a real church is, and how it is to operate, and what to expect of it	6 hours	11	3
<b>Section Two</b>	7 - Bible Memorization	How to memorize and meditate on the word of God	2 hours	5	1
Fellowship with	8 - Knowing God	A detailed examination of the study of God the Father, the Son, and the Holy Spirit	8 hours	8	2
Other Believers	9 - Praise And Worship	Explains how a believer is to worship God	3 hours	4	2
	10 - The Lord's Supper	Explains the meaning of the Lord's Supper and exposes the errors in modern expressions of it	3 hours	4	2
	11 - Prayer	Links up the believer with the Lord in heart-to-heart communication with God	3 hours	3	2
<b>Section Three</b>	12 - The Will of God	Explains how a believer can find and start fulfilling the will of God for their lives	2 hours	3	3
Establishing Them in	13 - Spiritual Warfare	Deals with sin in the life of the believer and how to defeat it	5 hours	4	3
the Local Church	14 - The Christian Family	Presents God's way of having a blessed and successful family	8 hours	12	3
	15 - Finances	Explains how to obey God in our finances and possessions	3 hours	5	3
	16 - Personal Evangelism	Explains how to win a soul to Jesus Christ, and how to deal with different religions	3 hours	5	3
	17 - Wine and Strong Drink	Proves the wickedness of alcoholic drink	6 hours	10	4
Section Four	18 - The Christian at Work	Explains how a Christian is to be a testimony on their job, and what God expects of them when they work	2 hours	5	2
Establishing Them in a Ministry for Christ	19 - Creation and Evolution	Explores the science in the Bible, and disproves the fable of evolution in favour of Biblical Creationism	6 hours	12	4
	20 - The Future	Explains what the Bible says is coming up in the near and far future	4 hours	6	2
	21 - Discipleship	Explains why every Christian should discipleship new believers, and how to begin to do it	2 hours	4	2
Four Section Tests		Evaluates how well the Disciple is grasping the lessons	1 hour each	8	2-3
Final Review		A brief review of the truths learned in the 21 previous lessons			
		Totals	87 hours	145	Avg 2.5

Most students will be taught best by going through each lesson as presented in this Study guide. But some students may have needs that ought to be addressed by covering specific materials in later lessons, and then returning to the normal sequence. Feel free to jump around as needed, but it is recommended that you at least try to keep with the laid-out sequence of lessons, as most as possible.

Generally, if you spend about an hour and a half each time you meet, you will get in about one hour's worth of study, and about a half hour of discussion. If you can stay kind of close to the time, and to the notes in the study, you should be able to complete a Discipleship Course in about a year and a half, to two years.

# **Starting Each Section**

There are <u>Four</u> Main Sections to the Discipleship Course:

I. SECTION ONE - In the \_\_\_\_\_ of God (Matthew 4:4)

i. SECTION ONE - III the	of God (Matthew 4.4)	
II. SECTION TWO - In	with Other Believers (Hebr	rews 10:25)
III. SECTION THREE - In the	Structure of the	(1Corinthians 12:27)
IV. SECTION FOUR - In the $\_$	of Christ (Romans 12:11)	
Each section focuses on r	main goal, and has one main	verse to memorize.
Discuss the main memory verse		ntire section, and prepare the disciple for the
8	8 1 1 1 1 1 1 1 1 1 1 1 1 1 1 1 1 1 1 1	2

# Some Thoughts:

- Encourage \_\_\_\_\_ from your Disciple create a very comfortable atmosphere
- Ask question of your Disciple test their understanding (but not too embarrassingly)
- Do not go too fast! Take the time necessary for each student to learn, not just for you to get through the materials.
- Your Discipleship book should be filled with the answers, AND your own notes on what you need to explain and how you have explained it in the past.
- Remember there is \_\_\_\_\_ to structured, personal teaching that has as its goal, the producing of a strong believer that is capable of reproducing themselves in another person.

# Teaching the STUDY INTRODUCTION

#### **Goal of this Lesson:**

To help the Disciple know what this entire study course is all about, and how to get the most out of it. Don't rush through this introductory lesson. You need to stir up the disciple's hunger to learn the entire course. Let them know, there will be highs and lows in the study, but they need to finish all the way through for their own benefit.

No. of Pages: 2 Time Needed: 1 hour Level of Difficulty: 1

# **Basic Outline**

#### I. How to Use This Study Guide

Explain how the entire guide is laid-out. If your disciple has been given only individual lessons, or sections at a time instead of the entire course at once, explain how each section builds on the previous, and it only gets better!

# II. Memorize the four main Memory Verses listed.

#### III. Recommended Materials for Further Studies

#### IV. Suggestions For Reading Your Bible.

Realize that the Bible is a book. It is not a magical good-luck charm. It was written to be read with human eyes, and tested by the human mind, and believed by the human heart. The method of reading the Bible is very simple. Here are just a few suggestions to get you going.

# V. What Is Truth?

This is where the study really begins. Start on the basis that the word of God is truth from start to finish. Clearly show that THAT was the WHOLE reason behind Jesus' actions – to get the truth out, no matter the cost: that people are lost and in trouble with God unless a Saviour intervenes!

# VI. The Purpose of the Bible

#### VII. The Purpose and Design of This Study Guide

# Issues you need to focus on while teaching this lesson are:

Your disciple needs to start reading their Bible every day.

You need to start them in their Devotional Notebook – take time right now to show them how to fill it in.

You need to pray with them about specific needs and requests.

# **Teaching Lesson One on BIBLICAL SALVATION**

Memory Verse: Matthew 4:4 Lesson Verses: 1 John 5:11,12

Make sure they look up every Scripture verse, and that they begin trying to quote the memory verse. Have them go over the memory Verse several times to help them memorize it. Ask them what the verse means also.

**Goal of this Lesson:** To help a believer know what salvation is all about, and what happened when they got born again. It also helps an unbeliever know clearly just how to become born again!

No. of Pages: 7 Time Needed: 3 hours Level of Difficulty: 1

# **Basic Outline**

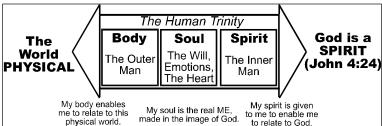
- I. Introduction
- II. Is Anyone "Good?"
- III. God's Absolute Laws of Right and Wrong The Big Ten! (Very Important) Go through this section carefully and pointedly!
- IV. The Need for Salvation
- V. The Way of Salvation is found in a Person, Not a Religion
- VI. Let's explore the two births the Bible talks about
  - A. Our first birth is our **PHYSICAL** birth (read all of John 3:1-7)
  - B. The second birth is your **SPIRITUAL** birth (John 3:5,6):
- VII. The Four 'R's of Salvation Learn these well!
- VIII. The Completion of A Person's Salvation there is NOTHING left for you to do, but live now!
- IX. Dealing With Sin Once You Are Already Saved VERY IMPORTANT!
- **X. Concluding Questions** Fill in these questions from memory.

If the disciple does very poorly in answering these questions, one of two things could be the case: 1) they may just need you to go over the key parts of this lesson again with them; 2) or, you may have taught them too quickly. Be interested in learning HOW to teach this study course better by adapting to your student's needs.

Allow for Questions by the Disciple. This is a great time for the disciple to ask loads of questions. Often, many a person has been saved because they finally realise just what Jesus did for them, and what they must do to receive His free gift! Don't miss the importance of this lesson!

**NOTE:** Filling the Completion Box at the end of every Lesson! Praise them for completing each lesson. Make a big deal of it, and show them what they have learned.

Date Lesson Completed	D: 1	
Llata Laccon Completed	Luccinlor	<i>a</i>
Date Lesson Completed	Discipler	



# **Teaching Lesson Two on** The ETERNAL SECURITY OF THE BELIEVER

**Memory Verse:** Matthew 4:4 Lesson Verse: 1 John 5:13 **Goal of this Lesson:** To make sure the new believer knows they are **secure** in their new relationship in Christ! No. of Pages: 2 Time Needed: 2 hours Level of Difficulty: 1 **Brief Lesson Outline:** I. Introduction - "Now that I am saved, can I ever LOSE my salvation?" (A VERY important question that MUST be settled!) capitalise on this question EVERY cult teaches that you must either \_\_\_\_\_\_ to get saved, and or WORK to \_\_\_\_\_ saved! II. What Jesus Said About Your Salvation – don't trust feelings, or church teachings – trust the word of Jesus III. Is There Anything That Can Separate Us From God? Romans 8:38,39 says that \_\_\_\_\_\_ of the following can separate us from God! (Go through the list and explain each one) IV. What If You Don't Feel Saved? \* Time to let someone in the class actually teach another student just this section and people watch V. Things That Give Us Assurance of Salvation Things that will develop automatically in your life now that you personally know and trust Jesus Christ! (EXPLAIN EACH OF THESE THINGS) Make sure the Disciple understands both their Security, but also the certainty of their chastisement when they sin! Again, praise them for completing their second lesson- they are well on their way now! **Teaching Lesson Three on BELIEVER'S BAPTISM** Memory Verse: Matthew 4:4 Lesson Verse: Acts 2:41 **Goal of This Lesson:** To help the new believer begin to follow their Lord in obedience and testimony to this world of the change that has taken place in their lives by being Scripturally baptized. Remember, most people have already been religiously baptized, but not Scripturally baptized. Your aim is to get them to see they have not really been baptized at all, but had only gotten wet in a religious ceremony. No. of Pages: 3 Time Needed: 2 hours Level of Difficulty: 1 **Basic Lesson Outline:** I. Introduction II. What is Believer's Baptism? A. The meaning of the word 'Baptism.' Let's look at what it actually means. B. The importance of 'Spiritual Baptism'.

# III. How Should A Person be Baptized?

It is important how a person gets baptized

C. The importance of 'Water Baptism'.



Explain the diagram to the right. Show that the only kind of baptism that illustrates what Jesus did for us, and what happened in us, is full immersion!

### IV. Why Get Baptized?

# V. What If I Was Baptized Already Before I Got Saved?

Have you	ever been	Scripturally	baptized	after	you	got sa	aved?	If so	when?	 and	where?
If you have	never beer	n Scripturally	baptized,	are y	ou rea	dy no	w? <b>Y</b> e	es, No			

Two important issues you might have to deal with:

- 1) What if they don't want to be baptized?
  - Go back and remind them of the command to baptize believers they are living in disobedience to our Lord's command not a suggestion. Show them baptism is only for believers, not infants.
  - Realise they may be fearing persecution from family for such an act remind them that our Lord knows, and their family will never respect the Bible nor the new believer unless they see a boldness and courage in them to do right no matter the cost!
- 2) What if they have been baptized, but not by a Baptist kind of a church?
  - When a person gets baptized, they are being linked up with that church or religion. If that religion or church teaches anything like the following, their baptism is null and void
  - 1. That a person must still keep the ten commandments after salvation
  - 2. That a believer can lose their salvation
  - 3. That Jesus was not God in the flesh, but only another god
  - 4. That the Bible is not the perfect word of God
  - 5. And such like

# **Teaching Lesson Four on THE WORD OF GOD**

Memory Verse: Matthew 4:4 Lesson Verse: Hebrews 4:12

### **Goal of This Lesson:**

The purpose of this lesson is to help the Christian to know what it is that they hold in their hands, and how they can trust it as *the very words of God* 

No. of Pages: 7 Time Needed: 4 hours Level of Difficulty: 2

#### **Basic Outline:**

- **I. Bible Facts** (Make this exciting)
- II. What The Bible Is
- III. What The Bible Is Not Make no mistake about it!
- IV. How We Got Our Bible A Brief History Lesson (this is fascinating if you will make it so)
- V. Seven Proofs of Inspiration How We Know the Bible was Given By God!
  - A. Its Unity.
  - B. Its Influence on the World.
  - C. Its Supernatural Preservation.
  - D. Fulfilled Prophecy.
  - E. Scientific Accuracy.
  - F. Historical Accuracy.
  - G. Claims of the Bible Itself.

These things are rock-solid proofs that the Bible is the very and perfect word of the living God. Don't leave this lesson without the disciple knowing a few of these proofs well, and being encouraged to share them with others so that they too get enough confidence to believe the Bible's message!

T	'each	ing l	Lesson	Five on
BII	BLE S	TUD	Y TECI	HNIQUES

	reaching Lesson 1	IVE UII
	BIBLE STUDY TECHN	NIQUES
Memory Verse: Matthew	4:4	Lesson Verse: 2 Timothy 2:15
Goal of This Lesson:		
the Bible has been		heir Bible, how we got our Bible, as well as how tify corrupt translations. It explains many helpful manent part of the life of the believer./
No. of Pages: 15	Time Needed: 5 hours	Level of Difficulty: 3
Basic Outline:		
I. Introduction (This Bib	ole is NOT a religious textbook – it is the V	ERY WORDS OF GOD)!!!

- II. The Bible as the Christian's Weapon (emphasis that the Bible is not just a book, but a weapon against the deceit of the devil, and against the lies of the world. It is the Christian's source for everything that is needed to come out the victor in every battle in life. Remind the student that the Holy Spirit only works in our heart in direct proportion to the truths we believe from the Bible. AND remind the disciple that their heart cannot ever be changed without the work of the word IN their heart. So they HAVE to read, study, memorize, meditate, obey,
  - love and preach this Bible! They have to! They had better get very familiar with it.
- III. Reasons for Bible Study by the Individual
- IV. Some Procedures for Bible Study
- V. Types of Bible Study
  - A. The Quiet Time (extra-ordinarily important)! No quiet time, then no Holy Spirit power in your life!
  - B. Public Bible Study in Church, and in Bible Study Groups these are the testing grounds of what we learn in our Quiet Time. Our personal Bible Study beliefs MUST be tested to make sure they are truly true instead of just conveniently true – easy to believe!
- VI. Bible Study Tools Things that can help you learn more in your Study Time
  - A. Bible Cross-References.
  - B. Study Bibles
  - C. Concordances!
  - D. Bible Atlas
  - E. Commentaries, Study Guides and Bible Dictionaries
- Have all of these tools on hand to both show your disciple just what they are and how to use them, but also to make them available to them for their own personal

#### VII. Concerning The Apocrypha

# VIII. Concerning Which Bible - The Differences in the English Versions

Now you are going to get into some technical details that MUST be understood by your disciple in order to not be duped by the modern kind of Christianity, and even the cults.

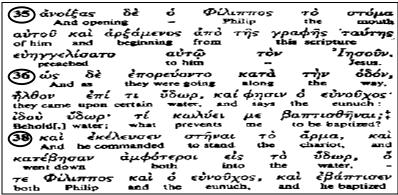
The two following graphics are of the actual Greek words that Bibles have been translated from with each Greek word having its English translation under it. Notice that sometimes, the word order in English is not exactly like it is in our Bible, but that is because it is just simply showing you the word for word exact translation that has not been corrected into actual English sentences.

The point of these two graphics is that the first graphic is what 5,200 Greek documents all agree on: that when the Ethiopian Eunuch (a government official) wanted to be baptized, Philip stopped him and told him ONLY if he believed with all his heart that Jesus is the Son of God come into the world to save sinners like him. ONLY THEN could he be baptized. The next graphic is the same portion of Scripture, but this time only from TWO Greek documents that both seem to have conveniently removed the entire VERSE that has Philip's requirement of faith before baptism can take place. Verse 37 is MISSING, and it is NOT a mistake. It is a corruption of the word of God – show your disciple 2Cor 2:17!!!

όδών, σούν. (36) ώς δὲ ἐπορεύοντο  $\kappa \alpha \tau \dot{\alpha}$  $\eta\lambda\theta\sigma\nu$ And as they were going along they came upon the way, τι ΰδωρ καί φησιν ὁ εὐνοῦχος, a certain water, and serge the scanuch, Ίδού δόωρ: τι κωλύει Behold Water p What Elmfort με βαπτισθήναι (3) Είπεν δε ο Φίλιππος, Εί πιστεύεις to be baptized? And "eaid Philip, If they believest from όλης της καρδίας, whole the heart, έξεστιν. Αποκριθείς δε είπεν, Πιστεύω he anid, it is lewful. heart, And answering τον υίον του θεού είναι τον Ίησουν χριστόν. 38 Kai ekêhev-"of "God "to "wo <sup>1</sup>Jesus Christ, And he comσεν στήναι τὸ ἄρμα  $\kappa \alpha i$ κατέβησαν άμφότεροι είς And they went down manded "to "stand "still the "chariot. το θόωρ, δ.τε.Φιλιππος καὶ ο εθνούχος καὶ έβάπτισεν αθτόν. and she eunsch, baitged ed both Philip and

Majority Text of the Greek New Testament - Acts 8:36-38

Notice how in the next graphic that the entire verse relating to faith before baptism has been REMOVED in the Westcott and Hort Greek document. ALL modern bibles are translated from the Westcott and Hort Greek instead of the Majority Greek. Someone does NOT want people to have to wait to be baptized! Someone (the devil) wants people to just keep WORKING to get to heaven, instead of just believing!!!



Westcott & Hort Greek Text of the New Testament - Acts 8:35-38

- A. The English Versions From the Two Manuscript Sets
- B. Every major language has the two types of Bibles
- C. **The Current Trend**. The disciple needs to be made aware that newer Bibles actually are starting to include the verses that used to be missing, but they are only half way attempts at getting back to the truth we have just decided to not wait on the new Bibles, but to stick with the TRUTH as it always has been available!
- D. Some Critical Scripture Changes to know about.
- E. **THE CORRUPTION LIST!** (This is a very useful tool for your disciple to understand how to use! Take time to show them most of the corruptions)
- IX. The Superiority of the King James Bible of 1611 The AV (Authorized Version).
  - A. The Source of the Translation.
  - B. The Honesty and Accuracy of the Translation (2Cor 2:17; 2Pe 3:14-16)
  - C. The Fruit of its Reading (Matthew 7:20)
  - D. The Enemies of the Translation
- X. Basic Bible Fundamentals. This is a very useful list of Biblical people and events for your disciple to just become familiar with. Some of them may be known, but many of them probably are not well known, and may stir their interest.

- A. The Main Events of the Bible
- B. The Main People of the Bible
- C. The Main Themes of the Bible

# Giving the Section ONE Test on The Word of God

The students are not to use their Bibles or their notes.

Time needed to take the test... 1 hour

How to grade the test...

Use the Answer Key

Allow only small lee-way in the answers

Be firm in those answers.

Praise the hardest working students

Encourage all your disciples!

MAKE SURE YOU RECORD THE GRADES IN YOUR DISCIPLER NOTEBOOK!

# **Starting Section Two**

Main Memory Verse for them to memorize: *Hebrews* 10:25

This Section of the Discipleship study is intended to establish the new believer in...

In this Section, you will be teaching on:

- The New Testament Church What is it, and what are my responsibilities to it?
- Scripture Memorization How to store God's word into your life!
- Who is God? A Study of what God is like!
- Praise and Worship How to honour and bless your God!
- The Lord's Supper How does a Christian remember Christ's sacrifice on the cross?

# Teaching Lesson Six on THE NEW TESTAMENT CHURCH

Memory Verse: Hebrews 10:25 Lesson Verse: Hebrews 10:25

## **Goal of This Lesson:**

The purpose of this lesson is to show the disciple the role which their church will play in their everyday life. Without a good understanding of what Christ's church is all about, religions have been able to abuse and confuse, and turn so many people away from the Gospel!

	_	ple away from the Gospel!	it, religions have been dole to douse and confuse,
No	. of Pages: 11	Time Needed: 6 hours	Level of Difficulty: 3
Ba	sic Outline:		
I.	Introduction		
II.	The New Testamer	nt Kind of Church	
	A. What It Is, and B. "the Call members of 1:12,13)	of God" (Eph 2:19)	o His family by the new birth (John 3:3; John
Ш	.The Three Fold Pu	rpose of the Local Church (Matthew 2	8:19,20)
IV	. Each Person's Fun	ction in a Local Church – every believe	er has a vital part!
V.			Church. All believers are to be committed to living just like He would if he
	A. The <b>guide and</b> B. A church has five	<b>final authority</b> we positions of authority <u>under</u> the Word	of God (Eph 4:11):
	1		
		ust have lots of helpers - called	
	•	<u> </u>	

VI. How can you tell of church	if the church to which you belong (or	wish to join) is a true New Testament type
A. Evangelism		
В		
C D	_	
E. Discipleship F. Spiritual War G. Three Church H. Immersion	fare	
I	_ a Lot	
VII. What is a Baptis	t Church?	
P – T – Three ordii	of the local church of the believer nances	
T – Three Chu	Soul Liberty Secure Membership rch Offices: Evangelist (Church Starter) of Church and State	, Pastor, and Deacon.
VIII. The Financing	g of a Local Church (More about this in	Lesson Fifteen)
IX. How Does A Personal Bible believing characteristics.		istian is to be a dedicated member of a local
	ted member of a church that believes.  If not, is there anythis	s the Bible and <i>practices</i> it? If so, where? ng keeping you from joining with your Discipler's
church?		
X. Finding a Place to XI. Why Are There S	Serve the Lord in Your Local Churcl o Many Churches?	n (Acts 13:1,2).
A. A brief History	of "Churches," beginning with the New le believer identify <i>false</i> religions and cu	~
	Teaching Lesson Se	ven on
A	BIBLE MEMORIZA Study of the Importance and Methods of	
Memory Verse: Hebi	rews 10:25	Lesson Verse: Psalm 119:11
changed life (James	1:22). The only way for the word of God to romises and commands. This lesson provide	never takes hold and never manifests itself by a effectively take hold on your life is by learning to es the reasons for Scripture memorization, and the
No. of Pages: 5	Time Needed: 2 hours	Level of Difficulty: 1

Ba	sic (	Outl	line:	
I.	Int	roc	luction	
II.	Th	e Iı	mportance of Right in Life of the l	Believer
	A.	Fo	our big truths about our thinking:	
		2. 3.	You are what you ! (Proverbs 23:7) Your thoughts come from your ! (Luke Your heart is messed up bad! (Jeremiah 17:9) But we can be fixed! (Ezekiel 36:26 2Corinthians	
	В.		ven after getting saved, our biggest battle will always Corinthians 10:5. Why would the battle be in there?	be with our "" - see
	C.	W	hat are some wrong thoughts that we think all too oft	en?
	D.	Н	ow does the devil take control of our thoughts?	
	E.	So	, how do we fight against and defeat such attacks? O	nly Through
		2.	Scripture Memorization Scripture Meditation Scripture	
I.	Th	e V	Vay to Change Your Mind	
	A.	Sa	llvation	
	B.	M	editation	
	C.	M	emorization	
	D.	Be	elieve!	
	E.	Ol	bey! The final step in Changing Your mind!	
	F.	So	ome Goals to Set	
	G.	A	Verse A Day, the Devil Away!	
	Н.	Ar	<b>Evaluation.</b> Write out Matthew 4:4 and Hebrews 1	0:25
			Teaching Lesson Ei KNOWING GO	<u> </u>
			A Study of God the Father, the Son,	and the Holy Spirit
M	emo	ry	Verse: Hebrews 10:25	Lesson Verse: 1 Peter 1:8
Go	Th	is le	nis Lesson: esson will present a brief study of the one true God, in ordereated them, Who hears and answers their prayers, and versely the study of the one true God, in ordereated them, who hears and answers their prayers, and versely the study of the one true God, in ordered them, who hears and answers their prayers, and versely the study of the one true God, in ordered them, who hears and answers their prayers, and versely the ordered them.	* *
No	. of	Pag	es: 8 Time Needed: 8 hours	Level of Difficulty: 2
Ba	sic (	Outl	line:	
I.	Int	roc	luction	
II.	Ho	w l	Do We Know God?	

A. We Find that God Has revealed Himself **In His** \_\_\_\_\_.

B. Secondly, 0	God has revealed Himself In His	
C. Thirdly, Go	od Revealed Himself In His	
III. What Can Be	Known About God?	
B. We Can K C. We Know D. God loves E. God is a T 1. Let's F 2. Let's N	now that God	bove His Creation ohn 4:7-8)
	at the Holy Spirit does in the life of a person:	-
	Gifts and Fruit of the Holy Spirit	
1)	Notice the seven gifts of and have a basic understanding of them)	Romans 12:6-8. (You had better know these
	Notice the nine gifts of 1Cor and Charismatics are messed-up on – take Ledbetter's studies on these so you can steer	time to think through these, or get Paston
3)	The Holy Spirit plants nine different	in the believer's life (Gal 5:22,23).
IV. How To Know	y God Better	
live in (2Ti	Word. next step involves studying His word	He left for you to read, love, memorize, and
	Teaching Lesson Nin PRAISE AND WOR A Study of the Christian's Life and At	SHIP
Memory Verse: 1	Hebrews 10:25	Lesson Verse: Psalm 9:1,2
Goal of This Lesson		
No. of Pages: 4	Time Needed: 3 hours	Level of Difficulty: 2
<b>Basic Outline:</b>		
I. Introduction		
II. The Purpose of	of Creation - To Honour and Glorify God!	
-	of Salvation - to <i>enable</i> us to honour and glo	orify God!
IV. The Constant	Attitude of the Believer Towards God is to	be One of Praise!

V. How To Develop Your Praise and Worship

A. First, realize that worship is not just for church time.

- B. Learn to be Spirit filled (Eph 5:18).
- C. Maintain an attitude of gratitude.
- D. Enjoy worshipping God.
- E. Have Family Devotions.
- F. Surround your home life with \_\_\_\_\_
- G. Fellowship with the right friends!

# **Teaching Lesson Ten on THE LORD'S SUPPER**

A Study of Our Lord's Memorial to His Death on the Cross

Memory Verse: Hebrews 10:25 Lesson Verse: 1 Corinthians 11:26

**Goal of This Lesson:** 

The purpose of this lesson is to acquaint the Christian with what the Bible teaches about the Lord's Supper, its importance, and the attitude with which it should be experienced, and conducted.

No. of Pages: 4 Time Needed: 3 hours Level of Difficulty: 2

**Basic Outline:** 

- I. Introduction
- II. The Importance of the Lord's Supper
- III. The Elements of the Lord's Supper as Listed in John 6:53-63
- IV. Who Can Participate?
- V. How is the Lord's Supper to be Performed?
- VI. As a Christian, How Should I Approach the Lord's Supper?
  - A. With fear and trembling.
  - B. With desire.
  - C. With a clean heart.
  - D. With good understanding.
- VII. Comparing the Lord's Supper with the Eucharist

Giving the SECTION TWO Exam

Starting	g Section	Three

Estab	lishing Believers in	
	Memory Verse:	
In this Section, you will s	tudy the following subjects:	
<ul><li>The Christian F</li><li>Handling</li></ul>	ll of God - Discovering God's Plan for Spiritual Warfare - Dealing with sin amily - Developing a godly home - Managing your money	and temptation
students growing!		······································
Memory Verse: 1 Corint Goal of This Lesson:	Teaching lesson Elo PRAYER  A Study of the Christian's W hians 12:27	
No. of Pages: 4	Time Needed: 3 hours	Level of Difficulty: 2
<b>Basic Outline:</b>		PROGRESS:
	Important is <i>Prayer</i> in my Life?	
II. Prayer Defined - H III. The Challenge to P.		
	ray. : - Where Should a Christian Pray?	
•	an Pray? THE KEY INFORMATION	
The disciples did not ask	•	do miracles – they asked Him to teach them to
VI. What to Pray For		
VII. The Conditions	for Answered Prayer	
VIII. Hindrances to An	swered Prayer - Take This Spiritual	Inventory
		nd at least 10 minutes in heart-to-heart prayer im, and depending upon Him for every need?
o Yes o No		
Signed _	Date	
1 ,	your student each session, but espec pecific souls to get saved, and for cou	cially after this session, and ask them to star rage to live soul-out for God!

# **Teaching Lesson Twelve on THE WILL OF GOD**

A Study of the Will of God for the Christian

Memory Verse: 1 Corinthians 12:27 Lesson Verses: Romans 12:1,2

### **Goal of This Lesson:**

Acquaint the Christian with how to find what God's will is for them, as revealed in the Bible, so he can begin to live the abundant Christian life in the centre of God's perfect will!



This lesson may seem short, but it lends itself to a lot of discussion. Focus on the disciple determining to do the seven general revealed wills of God. It is only then that God reveals His perfect will for their life.

No	. of P	ages: 4	Time Nee	eded: 3 hours	Level of Difficulty: 2
Ba	sic O	utline:			
I.	Intr	oduction			
II.	Und	lerstanding The	Will of God - Let	s first understand so	me things:
	B. C. 7	God created you: There are two kir and His <i>specific</i> v	relf-willed by natur for His glory and _ ads of wills God ha will for each indivice THREE stages to t	Rev 4 s for a person - His <u>ge</u> lual.	:11) eneral, all encompassing will for people everywhere;
	2	2. As you are do		God will show you His	perfect will for your life ience living in that BIG, perfect will of God for
Ш				•	Seven Written Wills of God
	A. (	God's general wil	l for all of manking	d is to:	
		1. Be	(1 Tim 2:4; 2 P	et 3:9)! Everyone must	begin here!
	2	2. Be <b>saturated</b> authority of C	I/filled with theGod over your will	(Eph 5:17 and plans.	,18). A surrendering of your life to the work and
	3	3. Be satisfied/1	hankful in	_ things (Eph 5:19,20;	1 Thes 5:18)
	2				ph 6:5-8), remembering "ye serve theto all the laws of the land (1 Pet 2:13-15).
		we can be ho	ly and clean object	s in God's hands (2 Ti	at we separate ourselves from sins and evils so that m 2:21). This involves every Christian coming away from serving the Lord with our whole heart (2 Cor
				(1Pet 3:14-17;	4:19).
	,	7. Be a <b>soul-wi</b> n	ner (Mt 28:19,20;	Acts 1:8)	

# IV. Finding God's Specific Will For Your Life

V. Some Discussion – Encourage some serious discussion of the will of God for your student. Use your own testimony, and hopefully be able to show how God showed His will to you! Use your past experiences even where you missed God's will.

# Teaching Lesson Thirteen on SPIRITUAL WARFARE

Dealing With Sin, and Your Spiritual Enemies

**Memory Verse:** 1 Corinthians 12:27 Lesson Verse: 1 Corinthians 10:13

## **Goal of this Lesson:**

This lesson is intended to equip you to fight a good warfare against sin and temptation in your life. This is an unpleasant study for the Christian that is only looking to serve the Lord comfortably, because some of the things discussed here may be in *your* life, and you may not see them as wrong. The challenge is to see what the Bible teaches, and submit to it, since only then will a Christian have <u>real</u> freedom and joy!

No. of Pages: 4	Time Needed: 3 hours	Level of Difficulty: 2
<b>Basic Outline</b>		
	<b>Do I Overcome Sin in My Life?"</b> (It grace and blood of Christ Jesus)!	can and must be done – conquering all sin is
_	ecognizing the Enemy, and Conquer You Sin - what is all the figl	_
	v Views Your Sin	
	<b>Against the Temptation to Sin</b> , or you 6:12; 1Tim 6:12; James 4:7).	you will by nature "give-in" to its dominion
III To Yo	ur Self (Romans 6:1-11) - Your bigge	est enemy is your own self!
<ul><li>A. The principle is: I sin.</li><li>B. Some things to be</li></ul>	e separated from (2 Cor 6:17): Separation Between Christians and	re you know that your flesh is tempted to
Memory Verse: 1 Corinthi	Teaching Lesson Four THE CHRISTIAN FA A Study of God's Greatest Reflecti	MILY
Lesson Goal: This lesson will introd		ure of the family and the home. It is intended
No. of Pages: 4	Time Needed: 3 hours	Level of Difficulty: 2
Basic Outline I. Introduction - No Gr II. The Family Unit - W III. Being Single	eater Than Having a ( hat is a Family?	Godly Family!

# IV. Courtship and Marriage

- A. God's Purpose in Marriage Study these!
- **B.** How God Sees Marriage
- C. Courtship or Dating (Psalm 34:3) A Good marriage proposal
  - 1. A Comparison read each row, from left to right:
  - 2. (Col 3:17; 1Cor 10:31)
  - 3. (Gen 2:18)
  - 4. \_\_\_\_\_(Pr 23:22; 20:18)
  - 5. \_\_\_\_\_(Philp 2:1,2,5)
  - 6. \_\_\_\_\_(Philp 2:3-4)
  - 7. \_\_\_\_\_(Eph 5:22-31; Prov 31:10-31; 1Pet 3:1-7)
  - 8. \_\_\_\_\_(1Cor 7:1-5; Gen 2:24) VERY IMPORTANT!
- D. Twelve Principles of a Happy Marriage
- V. The Dangers in Marriage.
  - A. Wrong \_\_\_\_\_ (Mt 11:7-9, 16-19).
  - B. Stubbornness
  - C. Over-sensitivity.
  - D. Complacency.
  - E. Being focused on short-term gratification.
  - F. \_\_\_\_\_
- VI. The Role of The Husband/Father (Prov 17:6) To Be A Team Leader!
- VII. The Role of the Wife
- VIII. Children The MOST intensive (and rewarding) part of a family's energies
  - A. What are Children as far as God is Concerned?
  - B. Establishing A Child's Proper Relationship with God.
  - C. Disciplining Children The orderly and controlled manner of training (Titus 2:1-4; Eph 6:4)
  - D. **Enjoy Your Children** Make sure they know you love and enjoy them!

# **Teaching Lesson Fifteen on FINANCES**

A Study of The Stewardship of Money and Possessions

**Memory Verse:** 1 Corinthians 12:27 Lesson Verse: Philippians 4:19

**Lesson Goal:** 

No. of Pages: 4 Time Needed: 3 hours Level of Difficulty: 2

**Basic Outline:** 

#### I. Introduction

- A. The main emphasis in the Bible is not placed upon the mere *possession* of money, but rather on the *responsible use* of it! There is a big difference. You may be surprised at just how much the Bible has to say about "money." Money means "control," and "control" is the *real* name of the game. In other words, are you in control of your money, or is your money, and desire for possessions *controlling you*?
- B. This lesson deals with maintaining a proper attitude toward money, material possessions, and the importance of financial freedom from debt.

II.	The	Respon	sibility	of Stew	ardship
-----	-----	--------	----------	---------	---------

- A. What is Stewardship? The Bible refers to the Christian not only as a child of God, but as a of what God gives us (1 Cor 4:1,2).
- C. God's Four Purposes for Money To provide for:
- D. The Problems With Money
- E. Things Money Cannot Buy
- F. Personal Achievement and Ambition
- H. How To Evaluate the Lack of Money

## **III. Steps to Financial Freedom**

Many people are in financial bondage. They owe the bank, credit card companies, friends and relatives. You may be facing great personal pressure in your home and marriage because of these debts. Here are some wise steps from God's word that you can take to become financially free.

- A. Transfer \_\_\_\_\_.
  B. Become \_\_\_\_\_ from Debt (Rom 13:8).
  - 1. Start with a written budget (Prov 27:23-24).

Write Out Your Budget by Percenta Monthly GROSS INCOME:	ge of In	icome (n	o matter how small)
EXPENSE	Avg	Yours	Percent
Firstfruits to God (the tithe)	10%		<u>%</u>
House Rent or Mortgage (including insurances)	23%		<u></u> %
Groceries	18%		% 
Auto/Travel Expenses (Fuel, Repairs)	10%		%
Household Needs and Clothing	8%		<u></u> %
Electricity, Heat, Water	8%		%
Savings	5%		%
Entertainment (Birthdays, dining out)	5%		%
Telephone	5%		<u></u>
Miscellaneous (Snacks, Newspapers)	8%		%
Other	_ 0%		<u></u> %
Total	100%		%

- 2. \_\_\_\_\_ to obtain money, and to get ahead of debt. It takes work (Pr 10:4)!
- 3. Determine the difference between "needs" and "wants".
- 4. Begin to eliminate non-essentials.
- 5. Think before buying (Prov 24:3).
- 6. Discontinue Credit (and Overdraft) Buying.
- 7. Practice
- 8. *Pray*.
- C. Practice and learn the blessing of giving to others (Philp 2:4; Lk 6:38).
- D. Maintain a Clear Conscience (Pr 28:13, Mt 5:23-24).

### IV. What About *Tithing* - The Giving of the Firstfruits of Our Resources

- V. Giving More than a Tithe? The Proof of Our Love for God!
  - A. Why Give, When I Already Tithe?
  - B. How Should I Give to the Lord?
    - 1. Give *Sacrificially* (2 Cor 8:1,2). It is not always easy.
    - 2. Give \_\_\_\_\_ (1 Cor 16:2) consistently!
    - 3. Give *Cheerfully* (2 Cor 9:7)! It is a privilege to be able to give!
    - 4. Give *Willingly* (2 Cor 8:3-5, 11, 12)! It is up to you!

# **Giving the Section THREE Test**

Things that may need some explaining:

# INTRODUCING SECTION FOUR

Memory Verse: "Not slothful in business; fervent in spirit;	. ''	Romans 12	2:11
---	------	-----------	------

In this last Section, we will study:

- Personal Evangelism getting people to trust Christ
- The Use of Wine and Strong Drink Is it right to drink?
- My Job and Employer how to be a Christian at work
- Creation and Evolution which is "scientific?"
- The Future What is ahead for this universe?
- **Discipleship** Learning to disciple!

# **Teaching Lesson Sixteen on PERSONAL EVANGELISM**

A Study of How to Turn Hearts to God!

No. of Pages: 5 Time Needed: 3 hours Level of Difficulty: 3

- **I. Introduction.** What are *your* responsibilities in taking the Gospel to the world? This lesson will focus on equipping you with the key Scripture verses that you can use to lead someone to Christ, as well as practical ways to make the Gospel clearly understood by the hearer.
- II. The Need for the Soul-Winner (Romans 10) Someone who persuades people about Christ's saving power.



Lesson Verse: Mark 16:15

el

Memory Verse: Romans 12:11

- A. \_\_\_\_\_Part
- B. \_\_\_\_\_Part. While the supernatural act of salvation can only be done by God alone (John 1:12,13), it is the Christian that God has chosen to use as a tool to bring about salvation!

# IV. The Presentation of the Gospel

- A. Work Through The Following Stages of Soul-Winning
  - 1. \_\_\_\_\_\_ Look for ways to get the Scriptures into the conversation (like Jesus did with the woman at the well in John 4).

2.	- Convince them that the Scriptures are <i>truth</i> (Rom 3:4)
3.	(Guilty) - Work the Scriptures into their situation so they can be convicted of
	sin. Get them to the Scriptures (Jn 5:39) to see that their own good works and religion
	have failed them (Tit 3:5).
4.	- Press them for a decision, and wait for Conversion (John 3:3,7) - This is a
	work only the Holy Spirit can do (John 16:7-11).
5.	Encourage public Confession (Rom 10:10,11; Jn 12:42,43).
6.	- Get them to realize that Christ is committed to them, and therefore, they should
	now be totally committed and loyal to HIM, at the cost of everything else (John 6:66-68; Mt
	10:37,38)!

#### B. What the Hearer Must Realize

# C. A Sample Presentation - Get the conversation going

"If you died today, wouldn't you like to know that you would be in heaven?" "If so, let me show you out of the Bible..."

### THE ROMAN'S ROAD TO HEAVEN

# V. Hindrances to the Presentation of the Gospel

- A. Your Life not Being a Good Example
- **B. Watch Your Surroundings**

### **Answers From Scripture to Show People How to be Saved**

BECOME VERY FAMILIAR WITH THIS LIST

Scriptures to answer the questions of Roman Catholicism.

Scriptures relating to Protestantism (Many of the issues are the same as with Catholicism)

Scriptures To Deal with a Jehovah's Witness. These people have been really confused.

Scriptures to Deal with a Mormon about salvation.

# **Teaching Lesson Seventeen - WINE AND STRONG DRINK**

A Study of the Curse of Drink and the Christian's Response

Memory Verse: Romans 12:11 Lesson Verse: Proverbs 20:1

No. of Pages: 10 Time Needed: 6 hours Level of Difficulty: 4

# I. Introduction

- A. This study will show that the correct use of wine and strong drink is not to be "in moderation" but only as a medicine it is definitely not for social entertainment or pleasure -- "He that loveth pleasure shall be a poor man: he that loveth wine and oil shall not be rich" (Proverbs 21:17).
- B. From the very start of this study, let the Scriptures make it very clear that "Wine IS a mocker, and strong drink IS raging: and whosoever is <u>deceived</u> thereby is not wise." (Proverbs 20:1). It is not an issue of whether wine can "become" a mocker when abused, but that its very nature IS mockery to the Christian life, and that it deceives all who think they can handle it!
- C. This study is designed to present *God's view* of wine and alcoholic drink. You will need to fill-in the answers to the questions from the Scriptures presented. Please study <u>all</u> the Scriptures presented, and then fill in the blanks.

### II. Study Outline on Alcoholic Drinks

### A. The Different Kinds of Wine and Alcoholic Drinks

1. Did you know that there are **TWO** types of "wine" in the Bible?

# B. The Results of Drinking

- C. What about Beer?
- D. Biblical Warnings about Liquor:
- E. **The Usual Reasons for Drinking -** why people drink intoxicating liquors:
- F. The Lie about Drinking in "Moderation"
- G. **Questions from Other Scriptures** Here are some verses that people quote to prove drinking in moderation for a Christian is permissible:
  - 1. **Ephesians 5:18** The question is, whether the "excess" is in being **drunken** (which is usually thought), or in the **wine** itself (see Pr 20:1)?
  - 2. **1 Timothy 3:3** The question here is whether "given" can only mean "intoxicated" or "addicted" to something.
  - 3. **1 Timothy 3:8** "...not given to **much** wine" is referring to <u>home use</u> where you CAN use old wine in medicinal uses, but the Christian is to be careful not to get used to having it in everything you eat and drink.
  - 4. **Titus 1:7** It is the same thing as 1Tim 3:3, but especially notice the words "not \_\_\_\_\_ to filthy lucre" if we can drink to moderation, then, as long as we are moderate about it, we can partake of filthy lucre (money obtained wrongfully)! The Bible is its own interpreter. The words "not given to" means "not desiring it, and not open to it."
  - 5. Titus 2:3 "not given to much wine." See 1 Tim 3:8 above.
  - 6. Acts 2:12,13 "drunk with new wine
  - 7. 1 Peter 4:3 "excess of wine" This implies that as long as you don't get caught up in drinking wine "to excess" (where you get drunk), then you are right with God.
  - 8. **John 2:1-11** "the water that was made wine" This is usually where everyone refers to when they want to justify their desire to drink alcoholic wine, never imagining for one moment that the wine these people were drinking might actually be just fresh grape juice!
- H. **How To Overcome the Addiction, and Attraction to Liquor** The following is a list of basic things a person has to do to win over the addiction of alcohol for a more thorough study, contact your pastor.
  - 1. **Accept** the fact that no one is born an alcoholic, but rather we are all born sinners, and therefore sin some by drinking, and others by thieving, etc. Without the salvation that Christ purchased on His cross, there is no victory available over drink or any other sin in your life!
  - 2. **Get saved** (Mt 1:21; 11:28,29).
  - 3. **Surrender** your entire life over to the Lordship of Jesus Christ (Mt 7:24-27)
  - 4. **Repent** of drink as a wicked and evil sin against both God, and the temple of the Holy Ghost, which is your body (1 Cor 3:17; 6:19,20).

5.		the drink	with the	Holy	Spirit	(Eph	5:18)	١.
----	--	-----------	----------	------	--------	------	-------	----

- 6. **Become** \_\_\_\_\_ to a mature Christian who will help you through the times you used to rely on the liquor for. **This is a must**.
- 7. **Get \_\_\_\_\_ serving the Lord** in your life quit having so much time to spend drinking, and get out dealing with people about Christ!

# **Teaching Lesson Eighteen - THE CHRISTIAN AT WORK**

A Study of the Christian and His Work Related Responsibilities

Memory Verse: Romans 12:11 **Lesson Verse:** 1 Corinthians 10:31 No. of Pages: 5 Time Needed: 2 hours Level of Difficulty: 2

### I. Introduction

A. This lesson is intended to help you be the type of employee, or employer that God would have you to be.

# **II. Basic Principles**

- A. All Christians are \_\_\_\_\_\_ to Work not be Lazy!
- B. All Christians are Servants of the Lord. In other words: "Serve your Lord throughout your entire day at home, and at work"
- C. A Job is What God Gives You so that you \_\_\_\_\_ Serve
- D. Your Attitude at Home or at Work is *Critical* to Your Testimony
- E. What About Those Under Your Leadership?

#### **III. Some Issues to Settle**

- A. "What if my job conflicts with spiritual things?"
- B. "How do I find the right job that God wants me to have?"
- C. "Can a woman work outside the home?" (Titus 2:3-5) Yes and No.
- D. "How do I handle persecution on the job?"
- E. "Don't I always deserve a promotion, or a better job?"

# **Teaching Lesson Nineteen - CREATION AND EVOLUTION**

A Study of Where We Came From - Our Origins

Memory Verse: Romans 12:11 Lesson Verse: Genesis 1:1 No. of Pages: 12 Level of Difficulty: 4 Time Needed: 6 hours

### I. Introduction

A. This lesson will provide the new Christian with the to both reinforce his or her faith in the Bible, and also to deal with any scientist who may believe in the theory of evolution.

# II. Where Do We Begin?

- A. **Some Presuppositions** (World Views). Either you believe...
  - In the beginning \_\_\_\_\_\_... (an *Almighty Creator*)
     In the beginning \_\_\_\_\_... (an *Almighty Accident*)
- **B.** Some Misconceptions
- C. Some Definitions
  - 1. What Science is
  - 2. What Evolution is.
  - 3. What Creationism is:

Neither EVOLUTION, or CREATION is an established FACT - neither can be observed, nor repeated they are BOTH theories. The question is, which theory makes more sense?



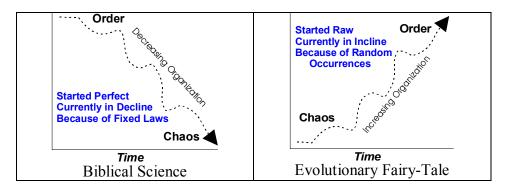
# **III. Where Did The Universe Come From?** (Only Four possibilities)

- A. The universe has \_\_\_\_\_\_ been here.

  B. The universe has \_\_\_\_\_ always been here.
- C. The universe is \_\_\_\_\_\_ here, but just an illusion.
  D. The universe started \_\_\_\_\_\_, when a \_\_\_\_\_ made it.

# IV. Evolution - A Science Contrary To Evidence (1 Tim 6:20)

- A. Some Scientific Laws Against ANY Form of Evolution.
  - 1. The Laws of \_\_\_\_\_ (Heat Energy).
  - 2. The Law of Cause and Effect.
  - 3. The Law of Biogenetics.
  - 4. \_\_\_\_\_ Laws. Gregor Mendel (1822-1914) proved scientifically:
- B. Some Scientific Laws *Proving* Evolution...



- C. Order Out of Chaos?
- D. Find the Fossil Evidence.
- E. Life is NOT Simple!
- F. Conclusions

# V. Noah's Flood - The Key to Geology

### VI. Evolutionary Hoaxes, Scams, and Abuses

- A. Dating Methods Billions? Millions? Or Just of Years Old?
  - 1. Date the fossils by the "strata" they are found in.
  - 2. Date the strata by what fossils are found in it.
  - 3. The "Flood" ruined everything!

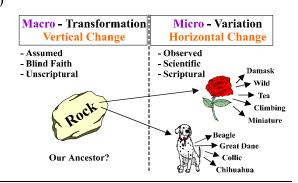
# B. So-Called "Missing Links" of Human Ancestry

- 1. **Java Man** (*Pithecanthropus*)
- 2. Neanderthal Man (Homo sapiens neanderthalensis)
- 3. The Piltdown Man (Eoanthropus).
- 4. The Peking
- 5. The Nebraska Man (Hesperopithecus)
- 6. **Lucy** (*Ramapithecus*)

# And they call all this "SCIENCE?"

### VII. Biblical Explanations

A. Creation.



#### B. Macro verses Micro Evolution

- C. The Dinosaurs.
- D. Calculating The Age of the Universe
  - 1. Moon Dust.
  - 2. Half-lives.
  - 3. The earth's magnetic field
  - 4. The **continents** erode too quickly for them to be billions of years old.
  - 5. The **oceans** should be super saturated with salt if billions of years old.
  - 6. Comets only last 10,000 years they could not be billions of years old!
  - 7. Human Artifacts throughout the Geologic Column.
  - 8. The pressure of oil and natural gas
  - 9. Population Statistics.
  - 10. Design in Living Systems.
  - 11. Design in the Human Brain.
- E. Inherent Age
- F. The Biblical Record.
- VIII. Some Final Conclusions
  - A. The Fight Against God
  - **B.** The Fruits of Evolution
  - C. The Fruit of Scientific Creationism
    - 1. All people are of immense value to God.
    - 2. Every human being is separated from God
    - 3. This Creator has intervened in history
    - 4. The Bible is scientifically accurate
  - D. The Real "\_\_\_\_\_" (2 Peter 3:6-14) Yet to Come!

# **Teaching Lesson Twenty - THE FUTURE**

A Study of Heaven, Hell, and Eternity

Memory Verse: Romans 12:11 Lesson Verse: Isaiah 46:9,10
No. of Pages: 6 Time Needed: 4 hours Level of Difficulty: 2

I. Introduction

In this lesson we will briefly study the incredible subjects of **heaven**, **hell**, and **the future!** 

## II. A Look At Heaven

- A. There are *three* Heavens. See 2 Cor 12:2-4 where Paul went to the third heaven.
- B. The qualities and characteristics of Heaven

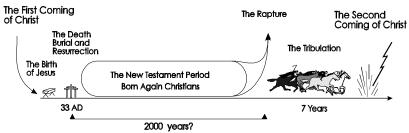
### III. What About Hell?

- A. Why did God create Hell?
- B. Characteristics of Hell (Read Luke 16:19-31)
- C. Where is Hell?





- D. How Long Will The Lost Be In Hell?
- E. Jesus died to save sinners from Hell!
- **IV. A Brief Outline of Coming Future Events -** *What's Ahead For the Universe? God* created this universe (Gen 1:1) and for sure *God* will end it (2Pet 3:10,11)! The study of the future comes mainly from Revelation, Daniel and Isaiah.
  - A. The Soon *Rapture* (catching away) of true Christians to heaven
  - B. The Seven Years of Tribulation (terrible trouble)
  - C. The Second Coming of Jesus Christ at the battle of Armageddon



- D. The Millennial Kingdom of Christ on Earth (1,000 year rule)
- E. The End of this World at the battle of Gog and Magog
- F. The Great White Throne Judgment of all the unsaved
- G. The New Heaven and New Earth

# V. A Brief Study of Future Events

- A. The Rapture
- B. The Tribulation
- C. The Second Coming of Jesus Christ (Rev 19:11-15) Armageddon
- D. The Millennial (1,000 year) Kingdom (Rev 20:1-4).
- E. **The End of this World** Battle of Gog and Magog (Rev 20:7-11).
- F. The Great White Throne Judgment (Rev 20:11-15).
- G. The New Heaven, New Earth, and New Jerusalem (Rev 21:1-3, 22:1-5)!

# VI. What Should We Do While We Are Waiting For Jesus to Come Back?

# **Teaching Lesson Twenty One - DISCIPLESHIP**

A Study of The Ministry of Discipleship - Feeding Hungry Hearts

Memory Verse: Romans 12:11 Lesson Verse: 2 Timothy 2:2
No. of Pages: 4 Time Needed: 2 hours Level of Difficulty: 2

#### I. Introduction

- A. The purpose of this lesson is to acquaint the Christian with the principles and importance of Biblical discipleship. Revival, evangelism, discipleship and missions are the life-blood of the church, and are all energized only by effectual, fervent prayer, in a spirit of charity.
- B. Up to this point, **you** have been *discipled*. With the completion of this study lesson, you will see the importance for you to go and **yourself** become a *discipler*! Ready, set...

### II. Discipleship's Purpose

- III. Where Discipleship Fits in a Christian's Life
- IV. What Discipleship Accomplishes
- V. How Discipleship Works

# VI. What Discipleship Involves

# VII. So, How Can You Be a Discipler?

- A. Teach a Sunday School Class in church.
- B. Be a committed friend to a new Christian.
- C. Provide helpful materials.
- D. Use this or another Discipleship Course.
- E. Have your own Bible Study.

## VIII. The Final Challenge is to You!

# **Giving the SECTION FOUR Test**

# **Final Thoughts**

# **The Award System**

There are two awards for students who complete the First Principles Discipleship Course:

- 1. An Official **Certificate of Completion** for those who at least completed the Discipleship Course
- 2. An Official **Certificate of Achievement with Honours** for those who complete the Discipleship Course with a better than 85% scoring in all four Section Tests.

Examples of the Actual Awards are provided on the following pages and the documents to produce them are provided on the Discipleship CD. These awards can be modified to reflect your own Discipleship Programme, and Church Name, etc.

If a student has applied themselves through the Course, these Certificates prove that the student has effectively completed the equivalent of a basic First Year Bible College/Bible Institute study course, and may therefore easily pass any entrance exam that may allow them to skip several courses and advance into the next year's courses! If the student has scores less than 85% though, they may not adequately qualify for skipping Bible College courses. It is very important to emphasize to every student the need to study and learn these great truths as presented in the Discipleship Study Course.





# **Teaching Discipleship Final Exam**

Your Name:	Date:
Number Missed:  The following exam can be taken with the use of helps – you can use your Bible, or	Score:
the questions. You are not permitted to work with someone else, or get answers from	
<ul> <li>A. What was the New Testament church full of in the first cent</li> <li>B. In Antioch, the disciples were being called "" bat Acts 11:26)!</li> <li>C. Define what a <u>Disciple</u> is:</li> </ul>	
D. Define what a <b>Discipler</b> is:	
<ul> <li>E. The original source of discipleship for the Jew was who?</li> <li>F. The original source of discipleship in Christianity is who?</li> <li>G. Write out FROM MEMORY word for word,</li> </ul>	2 Timothy 2:2:
H. Finish this statement: "The primary work of New Testar without, it is worthless."	ment Christianity is But
<ul><li>I. How many lessons are taught in the First Principles Disciples</li><li>J. The goal of discipleship is to establish a new Christian in the</li></ul>	
<ol> <li>In the of God - What does the Bible say, and the say of God - What does the Bible say, and the say of God - What does the Bible say, and the say of Christ - The importance of the Corinthians 12:27).</li> <li>In the of Christ - What the Lord has and honour (Rom 12:11). The goal is to get them to do god.</li> </ol>	of their relationships with other Christians  Where they fit in the local church (1 for them to do with their life for His glory
K. There are four steps or stages to Discipleship	. List one of them:
L. Write-out two of the three costs of discipleship to the Discip  1. 2.	oler:
M. Jesus Christ started with how many students?	
<ul><li>N. True or False: All Christians are automatically disciples.</li><li>O. How much time should you set aside to teach discipleshi</li></ul>	n avery time you get tegether with your
disciple?	p every time you get together with your
P. What other booklet should you get your Disciple to start us	
Q. How many people do you have to disciple every two years t R. The ultimate goal of discipleship is producing a Ch	
S. If Christians aren't producing more Christians (people "lik	re" Christ), then what are we producing?
T. There is a particular way to teach discipleship – what is it?	

# THE FIRST PRINCIPLES 21st Century Edition

U.	Ple 1.	ase list brief descriptions of the following lessons:  Biblical Salvation -
		Eternal Security of the Believer -
	3.	Believer's Baptism -
	4.	The Word of God -
	5.	Bible Study Techniques -
	6.	The New Testament Church
	7.	Bible Memorization -
	8.	Knowing God -
	9.	Praise And Worship
	10.	The Lord's Supper
	11.	Prayer -
	12.	The Will of God
	13.	Spiritual Warfare -
	14.	The Christian Family -
		Finances -
	16.	Personal Evangelism -
		Wine and Strong Drink -
		The Christian at Work -
		Creation and Evolution -
		The Future -
		Discipleship -
	me	ch section focuses on how many main goals? And each section has one main what to morize?
W.	dise yea 1.	t the full names of two people that the Lord could be laying on your heart to disciple, and through cipleship, get them either saved, or on fire for God through the study of God's word in the new or (they don't have to be saved yet):